



Shovel capacity	0.9 m³
Track width	1,510 mm
Turning radius (outer shovel edge)	4,164 mm
Tear out force	5,160 daN
Torque	4,100 daN
Tipping load, straight	4,018 kg
Tipping load, articulated	3,548 kg
Lifting capacity at ground level	4,590 daN
Operating weight	5,300 kg

Differing data for use of pallet forks (500 mm distance to center of gravity)*	
Static tipping load, straight and articulated	2,836 kg
Lifting capacity	2,269 daN
Payload 80% even surface**	2,269 kg
Payload 60% uneven surface***	1,702 kg
Sound level	
Average sound power level L <sub>W</sub> A <sup>(1)</sup>	100.0 dB(A)
Guaranteed sound power level L <sub>W</sub> A <sup>(2)</sup>	101.0 dB(A)
Sound pressure level L <sub>p</sub> A <sup>(3)</sup>	77.0 dB(A)
Vibration values hand/arm/whole body vibration <sup>(4)</sup>	< 2.5/0.5 m/s <sup>2</sup>

<sup>\*</sup>Travel with load only permitted close to the ground.\*\*According to ISO 8313 and EN 474-3.\*\*\*According to ISO 14396, EU RL97/68/EC. (1) According to 2000/14/EG & appendixes. (2) According to ISO 6396. (4) According to ISO 8041.

## **FIRST IMPRESSIONS COUNT!**

weycor wheel loaders are more than the sum of their parts. They reflect true passion, a fascination with technology and 'Made in Germany' quality. It's thanks to the innovative spirit of our people, their dedication to detail and their passion for powerful engine technology that this new generation of wheel loaders has been developed.

5,300\* KG OPERATING WEIGHT

**55.4** KW (74.3 HP) ENGINE OUTPUT

0.9 M³ SHOVEL CAPACITY

#### Important Information on Shovel Size / Shovel Contents:

The details contained in this brochure relate solely to the weycor shovels referred to in the respective data sheet, with the associated technical parameters and configurations on which the respective CE approval for the device is based. The volume of the specific usable shovel depends on the material-specific bulk weights (t/m³) of the shovel contents, which you can take as approximations from the data sheet's TABLE OF SPECIFIC WEIGHTS IN t/m<sup>3</sup>. Regardless of this, neither the wheel loader's permissible working weight nor its permissible tipping loads may be exceeded. If the wheel loader is equipped with shovels that are not manufactured and licenced by Atlas Weyhausen GmbH, the buyer and / or the operator is solely responsible for compliance with the relevant statutory regulations and licensing requirements - particularly those relating to road-traffic and road-traffic-licensing law.

<sup>\*</sup> The operating weight may vary with different equipment.

All technical information refers exclusively to the standard device.

# **DETAILS THAT MAKE AN IMPRESSION**

It is demanding to meet the new legal requirements for exhaust emissions. The challenge is to create also tangible benefits for our customers. We are proud to have achieved both in the development of the current wheel loader generation: more power - less consumption, plus a number of others innovations that really make a difference on tough construction sites.

#### State of the art kinematics

weycor Z-kinematics is characterised by high frictional forces and excellent lifting heights. The very good parallel guide provides the optimal prerequisites for using pallet forks. When the hoist is lowered with the shovel, the shovel returns automatically to the digging position. The boom that is tapered towards the top provides the best possible view of the attachment and working area at all times, even under difficult operating conditions.

In weycor wheel loaders, we use robust, low-maintenance articulated-swivel joints almost exclusively in conjunction with rigid axes. With an oscillation of ±12° in the rear carriage and an articulation angle of 40°, these provide outstanding cross-country mobility, protect the ground and offer extreme manoeuvrability. With their low centre of gravity, weycor wheel loaders have a high tilt stability even under extreme conditions.

#### Comfortable cabin

In addition to the excellent circumferential visibility in the wheel loader, its clearly arranged controls and its ergonomic design.

## Powerful drive unit

weycor wheel loaders are equipped with state-of-the-art engines which combine high power reserves for challenging operations with up-to-date low emission values.

Easy maintenance

service points.

Low-maintenance and quick,

easy servicing is achieved by

central, consolidated, easy-to-reach

Articulated-pendulum joint

As the only manufacturer, our wheel loaders have a separate inching pedal as standard. This prevents the possibility of moving against the operating brake, in contrast to the combination of a brake/inch pedal. A generously proportioned inching range facilitates precise distribution of shearing and lifting forces. The result: less wear and lower fuel consumption.

Inching Pedal

#### Spring-loaded brake

The spring-loaded or negative brake in weycor wheel loaders is a closed brake system (oil bath multipledisc brake) which holds the wheel loader securely in position on a slope when the brake or inch function is activated and automatically locks all four wheels when the engine is at a standstill. The multiple-disc brake runs in the oil bath and is particularly low-maintenance and low-wearing as a result.

#### Hydraulic quick-change attachment

By allowing you to change the wheel loader's attachments in a few seconds, it turns the vehicle into an all-rounder.

# INNOVATIVE ENGINE TECHNOLOGY

#### TD 2.9 L4 - intelligent efficient

We have been convinced of the quality of Deutz engines for over 40 years. Our cooperation with Deutz also offers numerous benefits for the AR 420: such as the electronic engine control with intelligent connection to the drive management. This ensures the best engine performance with low fuel consumption.

#### Mighty performance

55.4 kW at a maximum of 2,200 rpm

#### Compliance with emission standards

EU Stage 5 - DOC + DPF from 2019



#### Deutz engine technology: TD 2.9 L4

Water-cooled 4-cylinder inline engine with cooled, external exhaust gas recirculation with turbocharging and with charge air cooling. The powerful Common Rail injection system and highly-efficient combustion process with cooled external exhaust gas recirculation ensure optimum engine performance at low fuel consumption and exhaust emissions.

Through the use of the diesel particulate filter, the engines comply with the EU Stage V emissions standard 2019. For ease of machine installation engine foot print and all major installation interfaces will stay unchanged for Stage V.





Technology

## **TECHNICAL DATA**

Engine	
Model	TD 2.9 L4
Design	water-cooled
Output	55.4 kW (74.3 HP) at 2,200 rpm
Max. torque	260 Nm at 1,600 rpm
Cubic capacity	2,924 cm <sup>3</sup>
Number of cylinders	4 in line

Electrical system	
Operating voltage	12 V
Battery	12 V / 100 Ah
Generator	14 V / 95 A
Starter	12 V / 2,6 kW

#### Drive

Output-regulated hydrostatic drive with pressure cut off and closed circuit acting on all 4 wheels.

Speed with standard tires:

Operating speed range 0-6.5 km/h
Road speed range 0-20 km/h

Optional high speed 0-40 km/h

1st and 2nd hydraulic gear can be engaged under load, forward/backward travel also. Forward/backward travel, speed ranges and off-position operational via weycor joystick. Drive operated by accelerator and separate inching pedal for best distribution of the hydraulic power for thrust and lifting forces.

#### Brakes

**Standard brake:** Multi-disc brake in oil bath acting on all 4 wheels. Supplementary brake functions via inching pedal and hydrostatic drive acting on all 4 wheels.

**Parking brake:** Parking brake as springloaded brake acting on all 4 wheels. In case of standstill of engine the spring-loaded brake is automatically reactivated.

#### Axles

Rigid axles with planetary reduction gears in wheel hubs, connecting electrically 100%- differential lock in front and rear axle.

### Steering

Fully hydraulic center pivot steering

Front and rear wheels follow the same track

Steering angle of  $40^\circ$  to each side,  $\pm 12^\circ$  angular movement at rear of vehicle

Operating pressure of steering hydraulics 175 bar

Emergency steering function

Tires (Special tires upon request)

**Standard:** 12.5-20 MPT – Multi-purpose tires for sand and gravel surfaces, woodland, roads and paths

**Special tires:** 400/70 R20 XMCL – Wheel loader tires for clay, sand, gravel, fields and greenland, fortified roads

405/70 R20 EM – Construction machine tires for clay, sand, gravel, asphalting, roads, gardening and landscaping

#### Hydraulic system

Gear pump for loading and steering hydraulics
Priority valve favoring steering hydraulics
Lowering brake dependent of load
3rd hydraulic section serial

Loading hydraulic hydraulically pre-activated by weycor joystick, including float position

Operating pressure 235 bar, Delivery of pump 62 l/min Option: Loading hydraulics electrically pre-activated

#### Fuel/oil capacities

Diesel	100 Liter
Hydraulic oil	76 Liter
Engine oil	8 Liter
Front axle	4.6 Liter
Rear axle	5.1 Liter
Gear oil	0.9 Liter
Cooling liquid	13 Liter

#### Loading equipment

Powerful and solid Z-kinematics with high tear out force

Hydraulic quick change device

Activation of all functions by weycor joystick

Parallel movement while using pallet forks

Automatic shovel return to excavation position

Locking device acc. to German StVZO for road travel

 Lifting
 5.3 s

 Lowering
 3.8 s

 Tipping
 1.7 s

#### **Equipment** – Series

Rear driving mirrors, foldable

Heatable rear screen

Comfortable access to cab from both sides

Activation of all functions by weycor joystick

Control lights for speed range, forward/backward travel

Lights acc. to German StVZO for road travel

Individually adjustable driver's seat with adjustable right arm rest

Engine oil heating with heat exchange and 4-stage fan

Front windscreen ventilation, variable output

Sound absorbing ROPS cab

Windscreen wipe and wash unit in front and rear

Sun visor, coat hook, ceiling lamp, stow facility

Adjustable steering column

Heat protection glazing with largetinted screens

Control lights for engine oil pressure, overheating, hydraulic oil temperature, battery power, parking brake and air filter

Central dashboard with indicators for preheating, engine temperature, fuel, working hour meter

weycor joystick with knurled wheel and slide switch

#### **Equipment** – Option

4th hydraulic section front or rear

Stability damping system

Slow drive inching pedal

High speed version 40 km/h

F : 1 11/6: 6

Extended lifting frame

Load check valve for lifting and working cylinders

Trailer coupling

Main battery switch

Special paintings and oils

Corrosion prevention against salt

weycor diagnostic system (ADS) for monitoring engine parameters

with integrated electronic anti-theft device

Warning beacon

Anti-theft-device with code stick

Heatable and air cushioned seats

Air conditioning, auxiliary heating

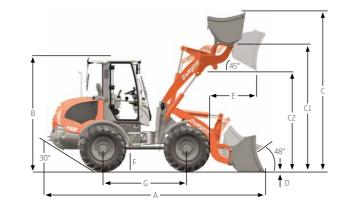
Radio

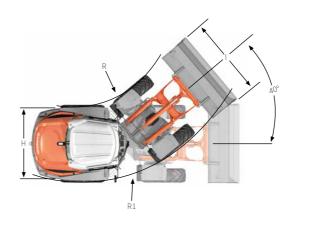
Doors with sliding windows, left and right side

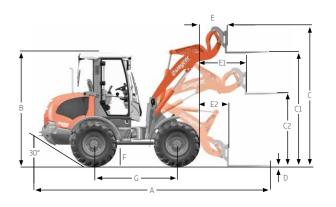
## **TECHNICAL DATA**

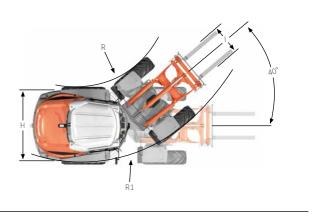
	AR 420 with standard shovel	AR 420 with pallet forks		
А	5,250 mm	5,550 mm		
В	2,689 mm	2,689 mm		
C	3,960 mm	3,420 mm		
C1	3,176 mm	2,975 mm		
C2	2,465 mm	1,365 mm		
D	80 mm	60 mm		
E	625 mm	460 mm		
E1	-	1,195 mm		
E2	-	725 mm		
F	450 mm	450 mm		
G	2,000 mm	2,000 mm		
Н	1,870 mm	1,870 mm		
I	1,970 mm	1,030 mm		
R	1,817 mm	1,817 mm		
R1	3,715 mm	3,715 mm		

Construction			Industry		Landscaping, Agriculture		
Concrete	1.9	Sand (watery)	2.1	Ember	0.7	Agricultural crop	0.7
Soil (dry)	1.5	Sandstone	2.4	Brown coal briquette	0.8	Grain	0.6
Soil (watery)	2.0	Shale	2.2	Ferrous product	7.8	Hay	0.3
Rock (fill)	2.4	Sediment	2.1	Iron ore	2.3	Potash	1.1
Granite	1.8	Crushed stone	1.5	Cullet	1.9	Compost	1.0
Limestone	1.6	De-icing salt	1.3	Gas coke	0.4	Flour	0.5
Gravel (dry)	1.9	Clay	1.6	Timber	0.8	Clay (watery)	2.3
Gravel (watery)	2.1	Cement	1.7	Mineral coal	1.2	Phosphate fertiliser	2.2
Loam	1.7	Clinker (stacked)	1.8	Paper	0.9	Turf (watery)	1.1
Plaster	2.2			Slag	1.0	Turf (dry)	0.4
Sand (dry)	1.9			Slag concrete	2.7	Mineral fertiliser	1.0









With standard shovel

With pallet forks









You can find our current product range and more exciting details at: **www.weycor.de** 

Under our policy of continuous improvement, we reserve the right to change specifications and design without prior notice, errors expected. The technical data refer only to the standard version, illustrations do not necessarily show the standard version of the machine. Not all products are available in all markets.

weycor is a brand of ATLAS WEYHAUSEN GMBH.

